



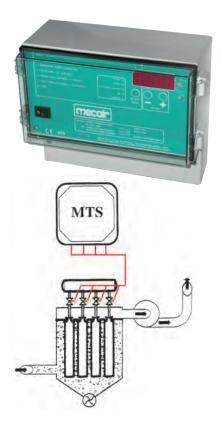
# mecair MTS AND MTS PR1/4" 16 OUTPUT SEQUENTIAL TIMER

PENTAIR CLEAN AIR SYSTEMS



# MECAIR 16 OUTPUT SEQUENTIAL TIMER

14113



### DESCRIPTION

The Model "**MTS**" sequencer has been designed to guarantee the control of diaphragm valves mounted on pulse-jet dust collector filters containing filter bags or cartridges.

All the technical characteristics comply with the CE Directive. The MTS conforms to the European norm (89/336 EEC and 93/68 EEC).

Upon request it is possible to supply the unit in accordance with the European Directive EC/94/9 ATEX, ATEX II 3D (zone 22).

The MTS sequencer is available in the following versions: MTS4, MTS8, MTS12, MTS16.

The MTS Sequencer allows you to set and visualise via the display:

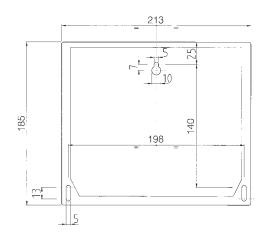
- Number of valves
- Pulse time
- Pause time
- Number of shut-down cleaning cycles

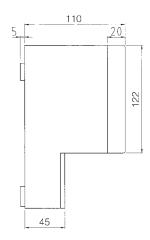
When in shut-down cleaning mode, the pause time is the same as that set in normal operation.

#### **MAIN FEATURES**

- Ability to regulate pulse time and pause time via a digital display
- Remote contact
- Shut-down cleaning with number of cycles easily set
- Selection of inlet and outlet voltages (AC/DC)

#### DIMENSIONS MTS 4 ÷ 16 (mm)





mecair

# MECAIR 16 OUTPUT SEQUENTIAL TIMER

TECHNICAL CHARACTERISTICS Power inlet Standard: Optional: 115/230 V AC (±10%), 50/60 Hz 24/48 V AC (±10%), 50/60 Hz (Selectable via jumpers) Number of outlets Minimum 2 to Maximum 16 outlets Power absorption Without outlet: 2.5 VA. Outlet: 25 VA - 20 W 0.01-9.99 sec. Pulse time Pause time 1-999 sec. Remote control Activated via external contact (normally open) free of power. Shut-down cleaning 1–99 cycles. To be operated from the normally closed contact of fan remote control switch. Main fuse 500 mA delayed 115/230 V 2 A delayed 24/48 V Connections Push-in terminal blocks – max. section 2.5 mm² IP65 Protection rating Storage: -20°C/+80°C Working temp: -10°C/+50°C, with duty cycle (intermittent) 30% Temperature Dimensions MTS 4-8-12-16 out: Box 213 × 185 × 113 mm Weight Approx. 2 kg (all models) ABS grey - transparent cover Enclosure

\* NB: for voltages 115 V AC and 230 V AC the inlet and outlet voltage has to be the same.



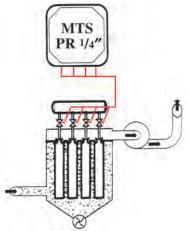


### AVS<sup>°</sup>

### MECAIR 16 OUTPUT SEQUENTIAL TIMER

MTS PR1/4"





### DESCRIPTION

The Model MTS PR¼″-24/DC

sequencer is an integrated model which incorporates the remote pilot valves, model PR<sup>1</sup>/<sub>4</sub>", which can be pneumatically connected to the diaphragm valves type "VEM" rather than with electrical connections. This version has been designed to guarantee the control of diaphragm valves mounted on pulse-jet dust collector filters containing filter bags or cartridges.

All the technical characteristics comply with the CE Directive. The MTS-PR<sup>1</sup>/<sub>4</sub>" conforms to the European Directive (89/336 EEC and 93/68 EEC).

Upon request it is possible to supply the unit in accordance with the European Directive EC/94/9 ATEX, ATEX II 3D (zone 22).

The pilots are mounted within the enclosure, are pre-wired and have a ¼" Gas female thread to be used for the pneumatic connections between the remote pilot and the diaphragm valve.

The MTSPR<sup>1</sup>/<sub>4</sub>" is available from a minimum of 2 pilot valves to a maximum of 16 pilot valves mounted within the enclosure.

#### **MAIN FEATURES**

- Remote pilot valves (brass) pre-wired in enclosure complete with electronic sequencer
- Ability to regulate pulse time and pause time via a digital display
- Remote contact
- Shut-down cleaning with number of cycles easily set
- Selection of inlet and outlet voltages (AC/DC)

GENERAL CHARACTERISTICS		
Fluid	Air dry and oil free	
Air inlet	¼ <b>″</b> Gas	
Operating pressure	From 0.5 to 7.5 bar	
Exhaust	1⁄8″ Gas	

CONSTRUCTION CHARACTERISTICS		
Pilot body	Brass	
Pilot	Brass	
Locknut	Zinc plated	
O-ring	NBR	

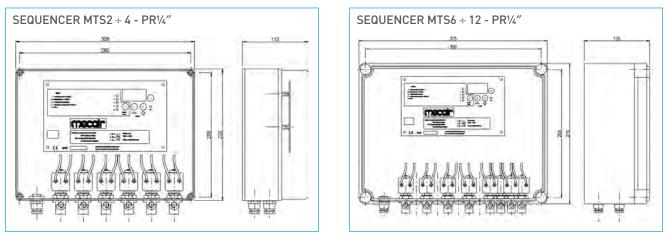


### AVS<sup>°</sup>

### MECAIR 16 OUTPUT SEQUENTIAL TIMER

MTS PR1/4"

#### DIMENSIONS



TECHNICAL CHARACTERISTICS		
Power inlet	Standard: 115/230 V AC (±10%), 50/60 Hz (Selectable via jumpers)	Optional: 24/48 V AC (±10%), 50/60 Hz
Number of outlets	Minimum 2 to maximum 16 outlets	
Power absorption	Without outlet: 2.5 VA. Outlet: 25 VA – 20 W	
Pulse time	0.01-9.99 sec.	
Pause time	1–999 sec.	
Remote control	Activated via external contact (normally open) free of power.	
Shut-down cleaning	1–99 cycles. To be operated from the normally closed contact of fan remote control switch.	
Main fuse	500 mA delayed 115/230 V 2 A delayed 24/48 V	
Connections	Push-in terminal blocks section – max. 2.5 mm²	
Protection rating	IP65	
Temperature	Storage: -20°C/+80°C Working temp: -10°C/+5	0°C, with duty cycle (intermittent) 30%

mecair







### CLEANAIRSYSTEMS.COM

© 2014 Pentair Clean Air Systems reserves the right to change product designs and specifications without notice.